

Join Our Email List





With low sidewalls and sturdy, solid construction, gondolas are designed to handle many varieties of freight, from steel plates and coils to ballast, scrap metal, and even oversized items such as track segments. Based on a popular steel design that first appeared in the late 1920s, the Bachmann 40' Gondola arrives in a vibrant selection of authentic railroad color schemes representing a range of eras. Now shipping, Bachmann's track-cleaning variation of this popular Gondola provides an efficient and economical way to clear your track of performance-affecting debris and residue. Featuring an exclusive dry cleaning system with a reusable pad attached to the underside of the chassis, the Bachmann Track-Cleaning Gondola will help ensure consistent smooth operation on your HO Scale model railroad.



New and Now In Stock





PENN CENTRAL #509791

Item No. 16341



UNION PACIFIC® #908458 Item No. 16342



CHRISTMAS - NP&S® Item No. 16343



TRACK-CLEANING REPLACEMENT PADS Item No. 16949

FEATURES INCLUDE

- fully assembled
- precision graphics
- blackened-metal wheels with RP25 contours
- body-mounted, magnetically operated *E-Z Mate*® Mark II couplers
- non-magnetic blackened brass axles with needlepoint bearings
- Celcon® trucks
- added weight for optimum tracking performance
- HO Scale 1:87









Join Our Email List



HO

First developed in the late 1960s, the Cylindrical Hopper was both unique in appearance and enjoyed better structural integrity than the available alternatives of the time. While the type saw some success in the United States, it was the Canadian interests that led to its widespread use. Facing aging rolling stock with limited capacity, Canadian wheat farmers were experiencing supply-chain issues in getting their goods to market. To help rectify this, the Canadian Government purchased 13,000 cars between 1970 and 1990 for shared use between Canadian National and Canadian Pacific. While more were purchased by individual railroads, it was these government-sponsored cars that turned heads, thanks to their vibrant red, orange, and blue paint schemes, proudly advertising Canadian wheat and the provinces in which it was grown. Today, many of these cars remain in service, and thanks to the sheer number produced, they can be spotted in both unit trains and on mixed freights across North America. With Bachmann's N Scale Canadian Cylindrical Hoppers, you can bring the vibrant colors of the iconic grain train to your railroad with realistic paint schemes, metal wheels, and body-mounted *E-Z Mate*® Mark II couplers.



In Stock and Ready to Ship



SANTA FE Item No.19102



SCOULAR #1687 Item No.19104



CN ENVIRONMENTAL MODE Item No.19132



CANADIAN NATIONAL DEMONSTRATOR

Item No.19133



ALBERTA / EDMONTON

Item No.19138



SASKATCHEWAN - WHEAT HERALD



POTASH CORPORATION Item No.19143

Features Include

- highly detailed painted bodies with precision graphics
- blackened, machined-metal wheels with RP25 contours
- body-mounted *E-Z Mate*[®] Mark II couplers
- non-magnetic, blackened-brass axles with needlepoint bearings
- Celcon[®] trucks
- added weight for optimum tracking performance
- HO Scale 1:87

Click Here to View Our Full Selection of HO Scale Canadian Grain Hoppers

Also available in N Scale





GOVERNMENT OF CANADA ORANGE & YELLOW

Item No.19166

Click Here to View Our Full Selection Of N Scale Canadian Grain Hoppers










Join Our Email List



HOSCALE

Designed to haul a wide variety of liquid loads, tank cars have been a crucial element of freight railroading since the pioneer era, hauling water, oil, and other commodities that were invaluable for shaping the nation. The tank cars featured in this release represent some of the last single-dome examples built with a riveted tank design, which were delivered between the late 1920s and early 1940s. Found across North America, our model represents cars in their heyday, when they served a wide selection of private owners with eclectic names and colorful paint schemes. The Bachmann Single-Dome Tank Car features a prototypical, detailed body, blackened metal wheels, body-mounted *E-Z Mate*® couplers, separately applied ladders, and metal wrap-around grab irons.



Featured Items



C.F. SIMONIN'S SONS INC. #20157

Item No. 17803



GRAMPS #11055



CLARK #9485

Item No. 17809



QUAKER STATE #781

Item No. 17810



STAROLINE GASOLINE #438



SOUTHERN PACIFIC™ #62820

Item No. 17818

FEATURES INCLUDE

- premium rolling stock
- fully assembled
- precision graphics
- blackened-metal wheels with RP25 contours
- body-mounted, magnetically operated *E-Z Mate*[®] Mark II couplers
- non-magnetic blackened brass axles with needlepoint bearings
- Celcon[®] trucks
- added weight for optimum tracking performance
- HO Scale 1:87

Click Here to See Our Full Selection of HO Scale Tank Cars









Join Our Email List



LARGE SCALE

Memorial Day is traditionally the unofficial start of Summer, and warm weather is finally here. In the model railroading world, this only means one thing... it's time to get working on your garden railroad!

The Bachmann collection of Large Scale Garden Railroading equipment include; Locomotives (Both Steam & Diesel), Self Propelled Eggliners, Inspection Speeders Rolling Stock and more, guaranteed to bring your outdoor model railroad to life!

New and Now In Stock

Bethlehem Steel 100-Ton 3-Bay Hoppers

From the 1960s to the present day, the Bethlehem Steel 100-Ton 3-Bay Hopper has endured as one of the most popular cars for bulk material transportation. Built to convey coal, stone, ore, or ballast, the 100-Ton 3-Bay Hopper is a perfect addition to diesel-era freight consists. Bachmann's 1:29 Scale Bethlehem Steel 100-Ton 3-Bay Hopper comes in a variety of well-known paint schemes, and features operating AAR couplers and blackened, machined metal wheels.



Featured Items

1:20:3 Scale 2-6-0 Steam Locomotives



Click Here to See All Versions of Our 10:20:3 Scale 2-6-0 Locomotive

4-6-0 Steam Locomotives with updated details



Click Here to See All Versions of Our 4-6-0 with Updated Details

GE Dash 9 Locomotives



Click Here to See All Versions of Our Large Scale GE Dash-9

Self-Propelled "Eggliners"



Click Here to See All Versions of our Large Scale Eggliner

Track Inspection Speeders



Click Here to See All Versions of Our Large Scale Track Inspection Speeder

Rolling Stock including Stock Cars, Boxcars, Tank Cars, Flatcars, Cabooses, and more!



Click Here to See Our Full Range of Large Scale Freight Cars







